

EFR32MG24 Wireless Gecko SoC Family Data Short

The EFR32MG24 Wireless SoCs are ideal for mesh IoT wireless connectivity using Matter, OpenThread and Zigbee.

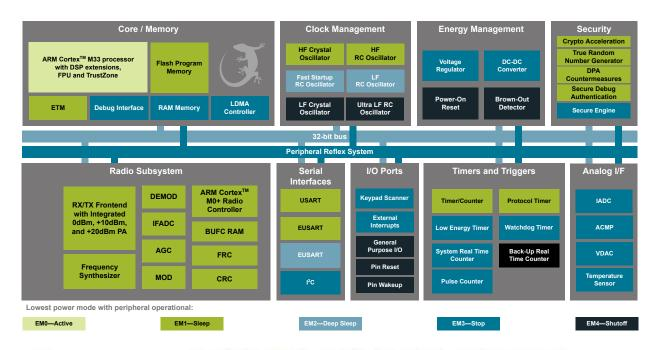
With key features like high performance 2.4 GHz RF, low current consumption, an Al/ML hardware accelerator and Secure Vault, IoT device makers can create smart, robust, and energy-efficient products that are secure from remote and local cyber-attacks. A Cortex®-M33 running up to 78.0 MHz and up to 1536 kB of Flash and 256 kB of RAM provides resources for demanding applications while leaving room for future growth.

Target applications include:

- · Smart Home Gateways and hubs, sensors, switches, door locks, smart plugs
- · Lighting LED bulbs, luminaires
- · Building Automation Gateways, sensors, switches, location services
- · Al/ML Predictive maintenance, glass break detection, wake-word detection

KEY FEATURES

- 32-bit ARM® Cortex®-M33 core with 78.0 MHz maximum operating frequency
- · Up to 1536 kB of flash and 256 kB of RAM
- High performance radio with up to +19.5 dBm output power
- Energy efficient design with low active and sleep currents
- Secure Vault™
- · AI/ML Hardware Accelerator





Singel 3 | B-2550 Kontich | Belgium | Tel. +32 (0)3 458 30 33 info@alcom.be | www.alcom.be

Rivium 1e straat 52 | 2909 LE Capelle aan den IJssel | The Netherlands Tel. +31 (0)10 288 25 00 | info@alcom.nl | www.alcom.nl

1. Feature List

The EFR32MG24 highlighted features are listed below.

· Low Power Wireless System-on-Chip

- High Performance 32-bit 78.0 MHz ARM Cortex[®]-M33 with DSP instruction and floating-point unit for efficient signal processing
- Up to 1536 kB flash program memory
- Up to 256 kB RAM data memory
- · 2.4 GHz radio operation

Radio Performance

- -104.5 dBm sensitivity @ 250 kbps O-QPSK DSSS
- · -104.9 dBm sensitivity @ 125 kbps GFSK
- -97.5 dBm sensitivity @ 1 Mbit/s GFSK
- · -94.4 dBm sensitivity @ 2 Mbit/s GFSK
- TX power up to 19.5 dBm

Low System Energy Consumption

- · 4.4 mA RX current (1 Mbps GFSK)
- 5.1 mA RX current (250 kbps O-QPSK DSSS)
- 5.1 mA TX current @ 0 dBm output power
- 20 mA TX current @ 10 dBm output power
- · 155 mA TX current @ 19.5 dBm output power
- 32.2 μA/MHz in Active Mode (EM0) at 39.0 MHz
- 1.3 µA EM2 DeepSleep current (16 kB RAM retention and RTC running from LFRCO)

Supported Modulation Format

- 2 (G)FSK with fully configurable shaping
- OQPSK DSSS
- (G)MSK

Protocol Support

- Matter
- OpenThread
- Zigbee
- Bluetooth Low Energy (BLE)
- · Bluetooth mesh
- · Proprietary 2.4 GHz
- Multiprotocol

· Secure Vault

- Hardware Cryptographic Acceleration for AES128/192/256, ChaCha20-Poly1305, SHA-1, SHA-2/256/384/512, ECDSA +ECDH(P-192, P-256, P-384, P-521), Ed25519 and Curve25519, J-PAKE, PBKDF2
- True Random Number Generator (TRNG)
- ARM® TrustZone®
- · Secure Boot (Root of Trust Secure Loader)
- · Secure Debug Unlock
- DPA Countermeasures
- Secure Key Management with PUF
- · Anti-Tamper
- · Secure Attestation

· Wide selection of MCU peripherals

- · Analog to Digital Converter (IADC)
 - 12-bit @ 1 Msps or 16-bit @ 76.9 ksps
 - Select OPNs support High Speed Mode (up to 2 Msps) and High Accuracy Mode (up to 16 bits ENOB at 3.8 ksps)
- 2 × Analog Comparator (ACMP)
- 2 × Digital to Analog Converter (VDAC)
- Up to 32 General Purpose I/O pins with output state retention and asynchronous interrupts
- 8 Channel DMA Controller (LDMA)
- 16 Channel Peripheral Reflex System (PRS)
- 3 x 16-bit Timer/Counter with 3 Compare/Capture/PWM channels (TIMER2/3/4)
- 2 × 32-bit Timer/Counter with 3 Compare/Capture/PWM channels (TIMER0/1)
- 32-bit Real Time Counter (SYSRTC)
- 24-bit Low Energy Timer for waveform generation (LETIM-ER)
- 16-bit Pulse Counter with asynchronous operation (PCNT)
- 2 × Watchdog Timer (WDOG)
- 1 × Universal Synchronous/Asynchronous Receiver/Transmitter (USART), supporting UART/SPI/SmartCard (ISO 7816)/IrDA/I²S
- 2 × Enhanced Universal Synchronous/Asynchronous Receiver/Transmitter (EUSART) supporting UART/SPI/DALI/ IrDA
- 2 × I²C interface with SMBus support
- Low-Frequency RC Oscillator with precision mode to replace 32 kHz sleep crystal (LFRCO)
- Keypad scanner supporting up to 6x8 matrix (KEYSCAN)
- Die temperature sensor with +/-TBD degree C accuracy after single-point calibration

Wide Operating Range

- 1.71 V to 3.8 V single power supply
- -40 °C to 125 °C

Packages

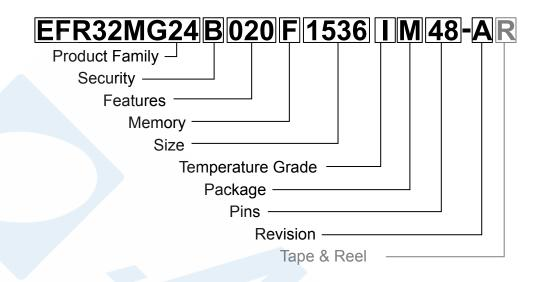
- QFN40 5 mm × 5 mm × 0.85 mm
- QFN48 6 mm × 6 mm × 0.85 mm

2. Ordering Information

Table 2.1. Ordering Information

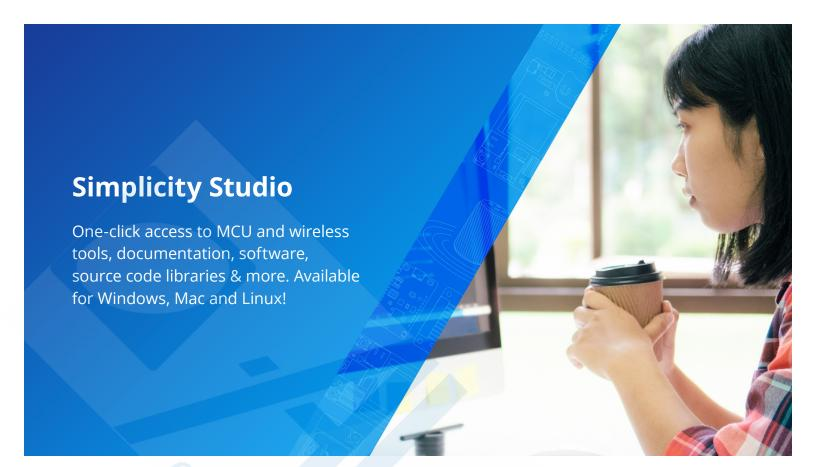
Ordering Code	Max TX Power	Flash (kB)	RAM (kB)	Secure Vault	IADC High- Speed / High-Ac- curacy	GPIO	Package / Pinout
EFR32MG24B310F1536IM48-B	10 dBm	1536	256	High	Yes	28	QFN48 / ADC
EFR32MG24B220F1536IM48-B	19.5 dBm	1536	256	High	No	32	QFN48 / Standard
EFR32MG24B210F1536IM48-B	10 dBm	1536	256	High	No	32	QFN48 / Standard
EFR32MG24B120F1536IM48-B	19.5 dBm	1536	256	High	Yes	28	QFN48 / ADC
EFR32MG24B110F1536IM48-B	10 dBm	1536	256	High	Yes	28	QFN48 / ADC
EFR32MG24B020F1536IM48-B	19.5 dBm	1536	256	High	No	32	QFN48 / Standard
EFR32MG24B020F1536IM40-B	19.5 dBm	1536	256	High	No	26	QFN40 / Standard
EFR32MG24B020F1024IM48-B	19.5 dBm	1024	128	High	No	32	QFN48 / Standard
EFR32MG24B010F1536IM48-B	10 dBm	1536	256	High	No	32	QFN48 / Standard
EFR32MG24B010F1536IM40-B	10 dBm	1536	256	High	No	26	QFN40 / Standard
EFR32MG24B010F1024IM48-B	10 dBm	1024	128	High	No	32	QFN48 / Standard
EFR32MG24A420F1536IM48-B	19.5 dBm	1536	256	Mid	No	32	QFN48 / Standard
EFR32MG24A420F1536IM40-B	19.5 dBm	1536	256	Mid	No	26	QFN40 / Standard
EFR32MG24A410F1536IM48-B	10 dBm	1536	256	Mid	No	32	QFN48 / Standard
EFR32MG24A410F1536IM40-B	10 dBm	1536	256	Mid	No	26	QFN40 / Standard
EFR32MG24A110F1024IM48-B	10 dBm	1024	128	Mid	Yes	28	QFN48 / ADC
EFR32MG24A021F1024IM40-B	19.5 dBm	1024	128	Mid	No	25	QFN40 / HFCLKOUT
EFR32MG24A020F1536IM48-B	19.5 dBm	1536	192	Mid	No	32	QFN48 / Standard
EFR32MG24A020F1536IM40-B	19.5 dBm	1536	192	Mid	No	26	QFN40 / Standard
EFR32MG24A020F1024IM48-B	19.5 dBm	1024	128	Mid	No	32	QFN48 / Standard
EFR32MG24A020F1024IM40-B	19.5 dBm	1024	128	Mid	No	26	QFN40 / Standard
EFR32MG24A010F1536IM48-B	10 dBm	1536	192	Mid	No	32	QFN48 / Standard

Ordering Code	Max TX Power	Flash (kB)	RAM (kB)	Secure Vault	IADC High- Speed / High-Ac- curacy	GPIO	Package / Pinout
EFR32MG24A010F1536IM40-B	10 dBm	1536	192	Mid	No	26	QFN40 / Standard
EFR32MG24A010F1024IM48-B	10 dBm	1024	128	Mid	No	32	QFN48 / Standard
EFR32MG24A010F1024IM40-B	10 dBm	1024	128	Mid	No	26	QFN40 / Standard



Field	Options				
Product Family	EFR32MG24: Mighty Gecko 24 Family				
Security	A: Secure Vault Mid B: Secure Vault High				
Features [f1][f2][f3]	 f1 0: No feature enabled 1: IADC High-Speed / High-Accuracy Available 2: Matrix Vector Processor (MVP) Available 3: IADC High-Speed / High-Accuracy and Matrix Vector Processor (MVP) Available f2 1: 10 dBm PA Transmit Power 2: 19.5 dBm PA Transmit Power f3 0: No feature enabled 1: High Quality HFCLKOUT Pin Available 				
Memory	• F: Flash				
Size	Memory Size in kBytes				
Temperature Grade	• G : -40 to +85 °C • I : -40 to +125 °C				
Package	• M: QFN				
Pins	Number of Package Pins				
Revision	• A: Revision A				
Tape & Reel	• R: Tape & Reel (optional)				

Figure 2.1. Ordering Code Key





IoT Portfolio www.silabs.com/IoT



SW/HW www.silabs.com/simplicity



Quality www.silabs.com/quality



Support & Community www.silabs.com/community

Disclaimer

Silicon Labs intends to provide customers with the latest, accurate, and in-depth documentation of all peripherals and modules available for system and software implementers using or intending to use the Silicon Labs products. Characterization data, available modules and peripherals, memory sizes and memory addresses refer to each specific device, and "Typical" parameters provided can and do vary in different applications. Application examples described herein are for illustrative purposes only. Silicon Labs reserves the right to make changes without further notice to the product information, specifications, and descriptions herein, and does not give warranties as to the accuracy or completeness of the included information. Without prior notification, Silicon Labs may update product firmware during the manufacturing process for security or reliability reasons. Such changes will not alter the specifications or the performance of the product. Silicon Labs shall have no liability for the consequences of use of the information supplied in this document. This document does not imply or expressly grant any license to design or fabricate any integrated circuits. The products are not designed or authorized to be used within any FDA Class III devices, applications for which FDA premarket approval is required or Life Support Systems without the specific written consent of Silicon Labs. A "Life Support System" is any product or system intended to support or sustain life and/or health, which, if it fails, can be reasonably expected to result in significant personal injury or death. Silicon Labs products are not designed or authorized for military applications. Silicon Labs products shall under no circumstances be used in weapons of mass destruction including (but not limited to) nuclear, biological or chemical weapons, or missiles capable of delivering such unauthorized applications. Note: This content may contain offensive terminology that is now obsolete. Silicon Labs is replacing these terms with inclusive language wher

Trademark Information

Silicon Laboratories Inc.®, Silicon Laboratories®, Silicon Labs®, SiLabs® and the Silicon Labs logo®, Bluegiga®, Bluegiga Logo®, EFM®, EFM32®, EFR, Ember®, Energy Micro, Energy Micro logo and combinations thereof, "the world's most energy friendly microcontrollers", Redpine Signals®, WiSeConnect, n-Link, ThreadArch®, EZLink®, EZRadio®, EZRadio®, Cecko®, Gecko®, Gecko OS, Gecko OS Studio, Precision32®, Simplicity Studio®, Telegesis, the Telegesis Logo®, USBXpress®, Zentri, the Zentri logo and Zentri DMS, Z-Wave®, and others are trademarks or registered trademarks of Silicon Labs. ARM, CORTEX, Cortex-M3 and THUMB are trademarks or registered trademarks of ARM Holdings. Keil is a registered trademark of ARM Limited. Wi-Fi is a registered trademark of the Wi-Fi Alliance. All other products or brand names mentioned herein are trademarks of their respective holders.





Singel 3 | B-2550 Kontich | Belgium | Tel. +32 (0)3 458 30 33 info@alcom.be | www.alcom.be Rivium 1e straat 52 | 2909 LE Capelle aan den IJssel | The Netherlands Tel. +31 (0)10 288 25 00 | info@alcom.nl | www.alcom.nl