IEC Appliance Inlet C14 with Filter, very high attenuation, ECO design, Screw- or Snap-in Mounting

V10/23





Description

- Compact IEC C14 Appliance Inlet with Filter
- Snap-in or screw-on mounting
- Appliance Inlet Protection class I
- Line filter in standard and medical version

Unique Selling Proposition

- Very high attenuation
- V-Lock cord retaining
- Metal flange for optimal shielding
- Compact design

See below:

Approvals and Compliances

Characteristics

- Compact filter with very high attenuation
- Optimal shielding due to completely closed filter case, unpotted
- Ideal for application with high disturbance level
- Suitable for applications according IEC/UL 62368-1
 Suitable for use in medical equipment according to IEC/UL 60601-1 (1 MOOP, 1 MOPP)

Other versions on request

- Snap-in for panel thickness >2mm to 3mm
- flexible wire with various lenghts
- Class X1- and Y1-capacitors for enhanced withstand voltage
- Variant with metal flange for front or rear mounting

Weblinks

pdf data sheet, html datasheet, General Product Information, Approvals, Distributor-Stock-Check, Accessories, Detailed request for product

Tec	hnical	Data

Ratings IEC	1 - 10 A @ Ta 40 °C / 250 VAC; 50 Hz
Ratings UL/CSA	1 - 15 A @ Ta 40 °C / 250 VAC; 60 Hz
Leakage Current	standard < 0.5 mA (250 V / 60 Hz) medical < 5 µA (250 V / 60 Hz)
Dielectric Strength	> 1.7 kVDC between L-N > 2.7 kVDC between L/N-PE Test voltage (2 sec)
Allowable Operation Temperature	-25 °C to 85 °C
Climatic Category	25/085/21 acc. to IEC 60068-1
IP-Protection	front side IP40 acc. to IEC 60529
Protection Class	Suitable for appliances with protection class I acc. to IEC 61140
Terminal	Quick connect terminals 6.3 x 0.8 mm
Panel Thickness S	Screw: max 8 mm Mounting screw torque max 0.5 Nm Snap-in: 0.8 mm to 2 mm (all steps with one variant)
Material	Themoplast / steel tin-plated, black / metallic, UL 94V-0

Appliance inlet/-outlet	C14 acc. to IEC 60320-1, UL 498, CSA C22.2 no. 42 (for cold conditions) pin-temperature 70 °C, 10 A, Protection Class I
Line Filter	Standard and Medical Version, IEC 60939, UL 60939-3, CSA C22.2 no. 8 Technical Details
MTBF	> 3'000'000 h acc. to MIL-HB-217 F

Approvals and Compliances

Detailed information on product approvals, code requirements, usage instructions and detailed test conditions can be looked up in Details about Approvals

SCHURTER products are designed for use in industrial environments. They have approvals from independent testing bodies according to national and international standards. Products with specific characteristics and requirements such as required in the automotive sector according to IATF 16949, medical technology according to ISO 13485 or in the aerospace industry can be offered exclusively with customer-specific, individual agreements by SCHURTER.



Approvals

The approval mark is used by the testing authorities to certify compliance with the safety requirements placed on electronic products. Approval Reference Type: 5124

Approval Logo	Certificates	Certification Body	Description
10	VDE Approvals	VDE	Certificate Number: 40016382
c FLI °us	UL Approvals	UL	UR File Number: E495089
Cac	CQC Approvals	CQC	CQC Certificate Number: CQC20001259802

Product standards

Product standards that are referenced

Organization	Design	Standard	Description
<u>IEC</u>	Designed according to	IEC 60320-1	Appliance couplers for household and similar general purposes
<u>IEC</u>	Designed according to	IEC 60939	Passive filters for suppressing electromagnetic interference
(UL)	Designed according to	UL 498	Standard for Attachment Plugs and Receptacles
(UL)	Designed according to	UL 60939-3	Electromagnetic interference filters
CSA Group	Designed according to	CSA C22.2 no. 42	General Use Receptacles, Attachment Plugs, and Similar Wiring Devices
CSA Group	Designed according to	CSA C22.2 no. 8	Electromagnetic interference (EMI) filters

Application standards

Application standards where the product can be used

Organization	Design	Standard	Description
<u>IEC</u>	Suitable for applications acc.	IEC/UL 62368-1	Audio/video, information and communication technology equipment - Part 1: Safety requirements
<u>IEC</u>	Suitable for applications acc.	IEC 60601-1	Medical electrical equipment - Part 1: General requirements for basic safety and essential performance

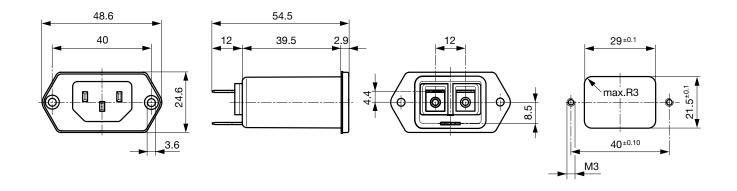
Compliances

The product complies with following Guide Lines

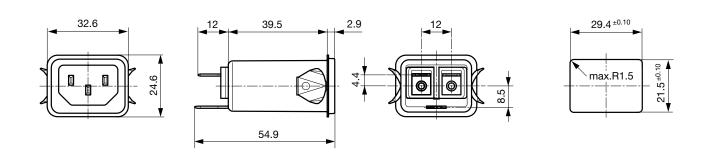
Identification	Details	Initiator	Description
C€	CE declaration of conformity	SCHURTER AG	The CE marking declares that the product complies with the applicable requirements laid down in the harmonisation of Community legislation on its affixing in accordance with EU Regulation 765/2008.
UK CA	UKCA declaration of conformity	SCHURTER AG	The UKCA marking declares that the product complies with the applicable requirements laid down in the British Amendment of Regulation (EC) 765/2008.
PoHS	RoHS	SCHURTER AG	Directive RoHS 2011/65/EU, Amendment (EU) 2015/863
©	China RoHS	SCHURTER AG	The law SJ / T 11363-2006 (China RoHS) has been in force since 1 March 2007. It is similar to the EU directive RoHS.
REACH	REACH	SCHURTER AG	On 1 June 2007, Regulation (EC) No 1907/2006 on the Registration, Evaluation, Authorization and Restriction of Chemicals 1 (abbreviated as "REACH") entered into force.
V -Lock		SCHURTER AG	V-Lock system are based on a matching plug-dose combination. The connector is equipped with a notch intended for use with the latching cordset. The cord latching system prevents against accidental removal of the cordset.
000	Medical Equipment	SCHURTER AG	Suitable for use in medical equipment according to IEC/UL 60601-1 (1 MOOP, 1 MOPP)

Dimensions [mm]

Front side mounting with plastic flange



Snap-in mounting from front side



Dimensions for class I version also apply class II

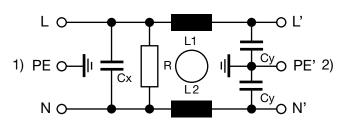
Technical Data of Filter-Component	ts
------------------------------------	----

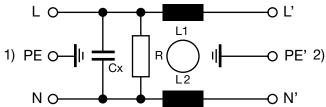
Rated Current [A]	Filter-Type	Inductances L [mH]	Capacitance CX [nF]	Capacitance CY [nF]	R [M Ω]
1	Standard version	2 x 89	220	2.2	1
2	Standard version	2 x 33	220	2.2	1
4	Standard version	2x 8.7	220	2.2	1
6	Standard version	2x 4.7	220	2.2	1
10	Standard version	2 x 1.5	220	2.2	1
15	Standard version	2 x 0.6	220	2.2	1
1	Medical Version (M5)	2 x 89	220	-	1
2	Medical Version (M5)	2 x 33	220	-	1
4	Medical Version (M5)	2x 8.7	220	-	1
6	Medical Version (M5)	2x 4.7	220	-	1
10	Medical Version (M5)	2 x 1.5	220	-	1
15	Medical Version (M5)	2 x 0.6	220	-	1

Diagrams

Standard version / Medical version M80

Medical Version (M5)





- - - - 50Ω differential mode _

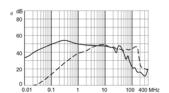
1) Line 2) Load 1) Line 2) Load

Attenuation Loss


Standard version

1A


.....




2A



4A




6A




 50Ω common mode

10A




15A




Medical version (M5)


1A



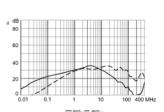
2A




4A



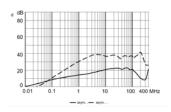
6A



10A



15A



All Variants

Rated Cur- rent [A]	Filter-Type	Mounting	Mounting side	Terminal	Protection Class	V-Lock	Order Number
1	Standard version	Snap-in	front side	Quick connect terminals 6.3 x 0.8 mm	I	•	3-130-941
2	Standard version	Snap-in	front side	Quick connect terminals 6.3 x 0.8 mm	I	•	3-130-962
4	Standard version	Snap-in	front side	Quick connect terminals 6.3 x 0.8 mm	1	•	3-130-963
6	Standard version	Snap-in	front side	Quick connect terminals 6.3 x 0.8 mm	I	•	3-130-964
10	Standard version	Snap-in	front side	Quick connect terminals 6.3 x 0.8 mm	I	•	3-130-965
15	Standard version	Snap-in	front side	Quick connect terminals 6.3 x 0.8 mm	I	•	3-130-966
1	Standard version	Screw	front side	Quick connect terminals 6.3 x 0.8 mm	I	•	3-121-370
2	Standard version	Screw	front side	Quick connect terminals 6.3 x 0.8 mm	I	•	3-130-953
4	Standard version	Screw	front side	Quick connect terminals 6.3 x 0.8 mm	I	•	3-130-954
6	Standard version	Screw	front side	Quick connect terminals 6.3 x 0.8 mm	I	•	3-130-955
10	Standard version	Screw	front side	Quick connect terminals 6.3 x 0.8 mm	I	•	3-130-956
15	Standard version	Screw	front side	Quick connect terminals 6.3 x 0.8 mm	I	•	3-121-378
1	Medical Version (M5)	Snap-in	front side	Quick connect terminals 6.3 x 0.8 mm	I	•	3-130-967
2	Medical Version (M5)	Snap-in	front side	Quick connect terminals 6.3 x 0.8 mm	I	•	3-130-968
4	Medical Version (M5)	Snap-in	front side	Quick connect terminals 6.3 x 0.8 mm	I	•	3-130-969
6	Medical Version (M5)	Snap-in	front side	Quick connect terminals 6.3 x 0.8 mm	I	•	3-130-970
10	Medical Version (M5)	Snap-in	front side	Quick connect terminals 6.3 x 0.8 mm	I	•	3-130-971
15	Medical Version (M5)	Snap-in	front side	Quick connect terminals 6.3 x 0.8 mm	I	•	3-130-972
1	Medical Version (M5)	Screw	front side	Quick connect terminals 6.3 x 0.8 mm	1	•	3-130-935
2	Medical Version (M5)	Screw	front side	Quick connect terminals 6.3 x 0.8 mm	I	•	3-130-936
4	Medical Version (M5)	Screw	front side	Quick connect terminals 6.3 x 0.8 mm	1	•	3-130-937
6	Medical Version (M5)	Screw	front side	Quick connect terminals 6.3 x 0.8 mm	I	•	3-130-938
10	Medical Version (M5)	Screw	front side	Quick connect terminals 6.3 x 0.8 mm	ı	•	3-130-939
15	Medical Version (M5)	Screw	front side	Quick connect terminals 6.3 x 0.8 mm	I	•	3-130-940

Most Popular.

Availability for all products can be searched real-time:https://www.schurter.com/en/Stock-Check/Stock-Check-SCHURTER

Rated Cur-	Filter-Type	Mounting	Mounting side	Terminal	Protection Class	V-Lock	Order Number
rent [A]							

- 15 A version only according UL/CSA

Packaging unit

10 Pcs

Accessories

Description



Wire_Harness Wire harness for SCHURTER products



Assorted_Covers Rear Cover

0859.0048



RC320 Rear Cover for Power Entry Module

3-125-664



Cord_retaining_kits
Cord retaining strain relief

Mating Outlets/Connectors

Category / Description

Appliance Outlet Overview complete



4787, Mounting: Screw-on mounting, Appliance Outlet: IEC Solder terminals, 10 A, Suitable for appliances with protection class I	4787
4788, Mounting: Snap-in version, Appliance Outlet: IEC Solder / Quick Connect, 10 A, Suitable for appliances with protection class I	4788
IEC Appliance Outlet F or H, Screw-on Mounting, Front Side, Solder, PCB or Quick-connect Terminal	5091

Connector Overview complete

4782 Mounting: Power Cord, 3 x 1 mm 2 / 3 x 18 AWG, Cable, Connector: IEC C13	4782
4785 Mounting: Power Cord, 3 x 1 mm² / 3 x 18 AWG, Cable, Connector: IEC C13	4785
4300-06 Mounting: Power Cord, 3 x 1 mm ² / 3 x 18 AWG, Cable, Connector: IEC C13	4300-06

Mating Outlets/Connectors shuttered



Connector Overview complete

4783 Mounting: Power Cord, 3 x 1 mm² / 3 x 18 AWG, Cable, Connector: IEC C13	4783	
------------------------------------------------------------------------------	------	--



Power Cord Overview complete

VAC13KS, Overview, V-Lock cord retaining, diverse Connector IEC C13, diverse, black	VAC13KS
VAC17KS, V-Lock cord retaining, diverse m, Connector IEC C17, diverse, black / grey / white	VAC17KS



Singel 3 | B-2550 Kontich | Belgium | Tel. +32 (0)3 458 30 33 info@alcom.be | www.alcom.be | www.alcom.be | Rivium 1e straat 52 | 2909 LE Capelle aan den IJssel | The Netherlands Tel. +31 (0)10 288 25 00 | info@alcom.nl | www.alcom.nl