

## **ULTRA LOW CAPACITANCE STEERING DIODE/TVS ARRAY**



#### DESCRIPTION

The PLR0504FN5 is an ultra low capacitance steering diode/TVS array. This device is designed to protect computing applications such as HDMI, USB (1.0-3.0) and DVI interfaces, as well as telecommunications equipment/systems. The PLR0504FN5 is available in a space saving DFN-5 package configuration.

This device meets IEC 61000-4-2, IEC 61000-4-4 and IEC61000-4-5 requirements. At higher operating frequencies or faster edge rates, insertion loss and signal integrity are a major concern. The PLR0504FN5, in conjunction with passive components integrated into a TVS/filter network can be used for EMI/RFI protection.

#### **FEATURES**

- Compatible with IEC 61000-4-2 (ESD): Air ±15kV, Contact ±8kV
- Compatible with IEC 61000-4-4 (EFT): 40A, 5/50ns
- Compatible with IEC 61000-4-5 (Surge): 3A 8/20μs
- ESD Protection > 25 kilovolts
- · Protects 4 Data Lines
- Low Leakage Current < 0.1μA
- Ultra Low Capacitance: 0.3pF Typical (I/O to GND)
- RoHS Compliant
- REACH Compliant

#### MECHANICAL CHARACTERISTICS

- Molded DFN-5 Package
- Approximate Weight: 5 milligrams
- Lead-Free Pure-Tin Plating (Annealed)
- Solder Reflow Temperature:

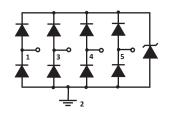
Pure Tin: Sn, 100: 260-270°C

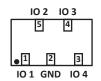
- Flammability Rating UL 94V-0
- 8mm Tape and Reel per EIA Standard 481

#### **APPLICATIONS**

- DVI Interface
- High-speed Data Line ESD Protection
- FireWire, SATA, PCIe Interfaces
- USB 1.0 3.0
- HDMI 1.4 2.0

## **CIRCUIT DIAGRAM & PIN CONFIGURATION**







Singel 3 | B-2550 Kontich | Belgium | Tel. +32 (0)3 458 30 33 info@alcom.be | www.alcom.be Rivium 1e straat 52 | 2909 LE Capelle aan den IJssel | The Netherlands Tel. +31 (0)10 288 25 00 | info@alcom.nl | www.alcom.nl

# TYPICAL DEVICE CHARACTERISTICS

MAXIMUM RATINGS @ 25°C Unless Otherwise Specified								
PARAMETER SYMBOL VALUE UNI								
Peak Pulse Power (tp = 8/20μs) - See Figure 1	P <sub>PP</sub>	20	Watts					
Operating Temperature	T <sub>L</sub>	-55 to 150 °C						
Storage Temperature	T <sub>stg</sub>	-55 to 150	°C					
Peak Pulse Current	I <sub>PP</sub>	3	Amps					
ESD Voltage Level per IEC 61000-4-2 (Contact)	V <sub>ESD</sub>	±10	kV					
ESD Voltage Level per IEC 61000-4-2 (Air)	V <sub>ESD</sub>	±25	kV					

ELECTRICAL CHARACTERISTICS PER LINE @ 25°C Unless Otherwise Specified													
PART	DEVICE	RATED	MINIMUM	TYPICAL TYPICAL MAXIMUM				MUM	MAXIMUM	MAXIMUM	TYPICAL		
NUMBER	MARKING	STAND-OFF	BREAKDOWN	CLAMPING	DYNAMIC LE		LEAKGE		CAPACITANCE	CAPACITANCE	CUT-OFF		
		VOLTAGE	VOLTAGE	VOLTAGE	RESISTANCE CURRENT		I/O - GND	I/O - GND	FREQUENCY				
		(Note 1)	(Note 1)	8/20µs		te 2)	@V <sub>R</sub>		(Note 3)	(Note 3)	@ -3dB		
					R <sub>DYN</sub> C	OHMS	I <sub>R</sub> nÄ		I <sub>R</sub> nA		f = 200MHz to	f = 2.5GHz to	
			@ 1mA	@ I <sub>p</sub> = 3A					2.5GHz	9GHz			
		V <sub>wm</sub>	V <sub>(BR)</sub>	V <sub>c</sub>	I/O TO	GND	SND		С	С	fc		
		VOLTS	VOLTS	VOLTS	GND	TO I/O	3.6V	5.0V	pF	pF	GHz		
PLR0504FN5	42	5.0	6.0	6.0	0.68	0.65	50	500	0.5	0.4	18		

NOTES

1. Per IEC 61000-4-2 8kV Contact Discharge at 30ns.

2. TLP @ 100ns

3. V<sub>bias</sub> = 0Vdc, V<sub>OSC</sub> = 30mV<sub>(RMS)</sub>

## **TYPICAL DEVICE CHARACTERISTICS**

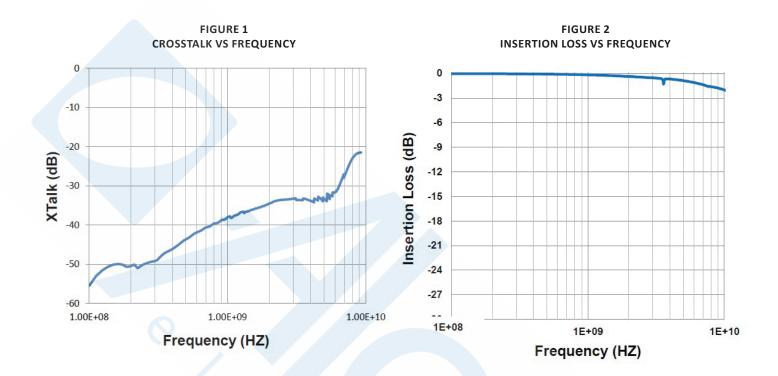
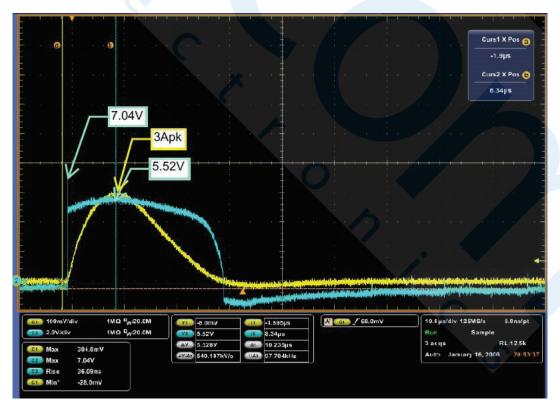


FIGURE 3
SURGE WAVEFORM



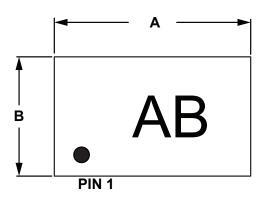


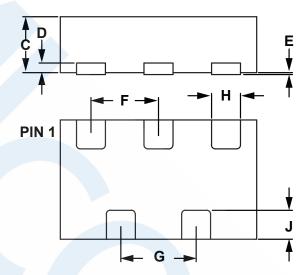
# PACKAGE INFORMATION

OUTLINE DIMENSIONS									
DIM	MILLIN	METERS	INCHES						
	MIN	MAX	MIN	MAX					
А	1.20	1.40	0.048	0.055					
В	0.70 0.90		0.0275	0.0354					
С	0.36 0.40		0.0141	0.0157					
D	0.0	08	0.003						
Е	0.0	02	0.0	001					
F	0.4	45	0.0	178					
G	0	50	0.0	196					
Н	0.16	0.24	0.006	0.009					
J	0.20	0.30	0.0078	0.0118					

## NOTES

1. Controlling dimension: millimeters



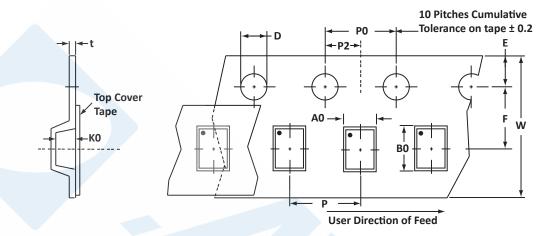


PAD LAYOUT DIMENSIONS							
DIM	DIM MILLIMETERS INCH						
А	1.2	0.047					
В	0.50	0.0196					
С	0.50	0.0196					
D	0.20	0.0078					
Е	0.45	0.0177					
NOTES	<u> </u>						

1. Controlling dimension: millimeters.

		<b>⊸</b> B −	PIN 1	1
1				E
 <b>A</b>			+	1
<u> </u>		<b>←</b> C →	S	

# **TAPE AND REEL**



SPECIFICATIONS												
REEL DIA.	TAPE WIDTH	A0	В0	КО	D	E	F	w	P0	P2	Р	tmax
178mm (7")	8mm	0.92 ± 0.05	1.42 ± 0.05	0.52	1.50 ± 0.10	1.75 ± 0.10	3.50 ± 0.05	8.00 ± 0.30	4.00 ± 0.10	2.00 ± 0.05	4.00 ± 0.10	0.25

#### **NOTES**

- 1. Dimensions are in millimeters.
- 2. Surface mount product is taped and reeled in accordance with EIA-481.
- 3. Marking on Part marking code (see page 2) and pin one defined by dot on package.

ORDERING INFORMATION									
BASE PART NUMBER LEADFREE SUFFIX TAPE SUFFIX QTY/REEL REEL SIZE TUE									
PLR0504FN5	n/a	-T76	6000	7"	n/a				
This device is only available in a Lead-Free configuration.									



## **COMPANY INFORMATION**

#### **COMPANY PROFILE**

In business more than 25 years, ProTek Devices™ is a privately held semiconductor company. The company offers a product line of overvoltage protection and overcurrent protection components. These include transient voltage suppressor array (TVS arrays) avalanche breakdown diode, steering diode TVS array and electronics SMD chip fuses. These components deliver circuit protection in electronic systems from numerous overvoltage and overcurrent events. They include lightning; electrostatic discharge (ESD); nuclear electromagnetic pulses (NEMP); inductive switching; and electromagnetic interference (EMI) / radio frequency interference (RFI). ProTek Devices also offers LED wafer die for ESD protection and related high frequency products. ProTek Devices is ISO 9001:2015 certified.

#### **CONTACT US**

#### **Corporate Headquarters**

2929 South Fair Lane Tempe, Arizona 85282 USA

#### By Telephone

General: 602-431-8101

Sales: & Marketing: 602-414-5109 Customer Service: 602-414-5114 Product Technical Support: 602-414-5107

#### **Bv** Fax

General: 602-431-2288

### By E-mail:

Asia Sales: asiasales@protekdevices.com
Europe Sales: europesales@protekdevices.com
U.S. Sales: ussales@protekdevices.com
Distributor Sales: distysales@protekdevices.com
Customer Service: service@protekdevices.com
Technical Support: support@protekdevices.com

#### ProTek Devices (Asia Pacific) Pte. Ltd.

8 Ubi Road 2, #06-19

Zervex

Singapore - 408538 Tel: +65-67488312 Fax: +65-67488313

#### Web

www.protekdevices.com



Singel 3 | B-2550 Kontich | Belgium | Tel. +32 (0)3 458 30 33 info@alcom.be | www.alcom.be Rivium 1e straat 52 | 2909 LE Capelle aan den IJssel | The Netherlands Tel. +31 (0)10 288 25 00 | info@alcom.nl | www.alcom.nl

COPYRIGHT © ProTek Devices 2020 - This literature is subject to all applicable copyright laws and is not for resale in any manner.

SPECIFICATIONS: ProTek reserves the right to change the electrical and or mechanical characteristics described herein without notice

DESIGN CHANGES: ProTek reserves the right to discontinue product lines without notice and that the final judgement concerning selection and specifications is the buyer's and that in furnishing engineering and technical assistance. ProTek assumes no responsibility with respect to the selection or specifications of such products. ProTek makes no warranty, representation or guarantee regarding the suitability of its products for any particular purpose, nor does ProTek assume any liability arising out of the application or use of any product or circuit and specifically disclaims any and all liability without limitation special, consequential or incidental damages.

LIFE SUPPORT POLICY: ProTek Devices products are not authorized for use in life support systems without written consent from the factory.