ESM-320SxxxDx

Features

- Full Power at Wide Output Current Range (Constant Power)
- Adjustable Output Current (AOC) with Programmability
- Isolated 1-10V/10V PWM/3-Timer-Modes Dimmable
- Output Lumen Compensation
- End-of-Life Indicator
- Input Surge Protection: DM 6kV, CM 10kV
- All-Around Protection: OVP, SCP, OTP
- IP66 / IP67 and UL Dry / Damp / Wet Location
- TYPE HL, for Use in a Class I, Division 2 Hazardous (Classified)
 Location
- 5 Year Warranty

Description

The *ESM-320SxxxDx* series is a 320W, constant-current, programmable and IP66/IP67 rated LED driver that operates from 249-528Vac input with excellent power factor. It is created for many lighting applications including high bay, high mast, aquaculture and sport, etc. The high efficiency of these drivers and compact metal case enables them to run cooler, significantly improving reliability and extending product life. To ensure trouble-free operation, protection is provided against input surge, output over voltage, short circuit, and over temperature.

Models

Adjustable Output	Full-Power	Default	Input	Output	Max.	Typical	Typical Power Factor		Model Number
Current Range	Current Range(1)	Output Current	Voltage Range(2)	Voltage Range	Power	Efficiency (3)		480Vac	(5)
70-1050mA	700-1050mA	700 mA	249~528 Vac/ 352~500 Vdc	153~457Vdc	320 W	95.0%	0.99	0.96	ESM-320S105Dx
105-1500mA	1050-1500mA	1400 mA	249~528 Vac/ 352~500 Vdc	107~305Vdc	320 W	95.0%	0.99	0.96	ESM-320S150Dx
175-2500mA	1750-2500mA	2100 mA	249~528 Vac/ 352~500 Vdc	64~183 Vdc	320 W	95.0%	0.99	0.96	ESM-320S250Dx
285-5000mA	2850-5000mA	4900 mA	249~528 Vac/ 352~500 Vdc	32~112 Vdc	320 W	94.5%	0.99	0.96	ESM-320S500Dx ⁽⁴⁾
535-7600mA	5350-7600mA	6700 mA	249~528 Vac/ 352~500 Vdc	21 ~ 60 Vdc	320 W	93.5%	0.99	0.96	ESM-320S760Dx ⁽⁴⁾

Notes: (1) Output current range with constant power at 320W

(2) Certified input voltage range: 277-480Vac.

(3) Measured at 100% load and 480Vac input (see below "General Specifications" for details).

(4) SELV output.

(5) x = G are UL Recognized and ENEC, etc. models; x = T are UL Class P models.



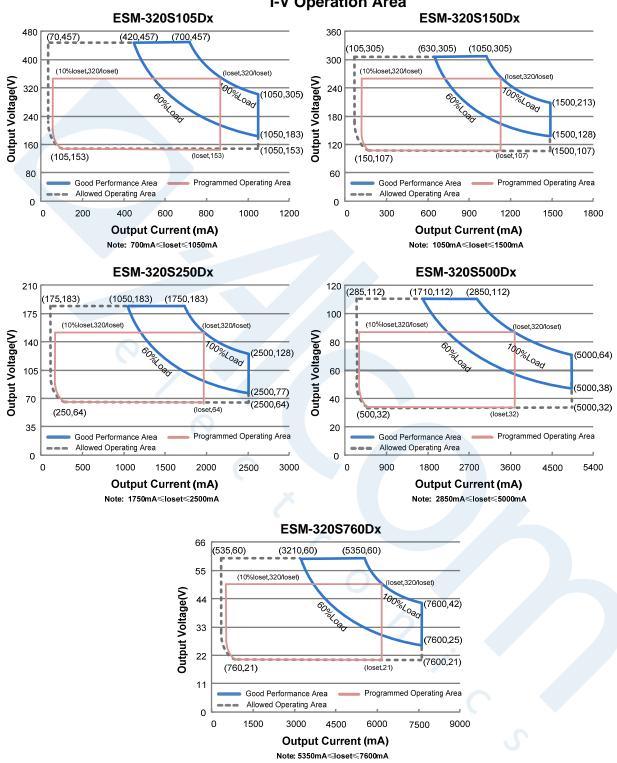
Singel 3 | B-2550 Kontich | Belgium | Tel. +32 (0)3 458 30 33 info@alcom.be | www.alcom.be Rivium 1e straat 52 | 2909 LE Capelle aan den IJssel | The Netherlands Tel. +31 (0)10 288 25 00 | info@alcom.nl | www.alcom.nl





Rev. A

ESM-320SxxxDx



I-V Operation Area

Specifications are subject to changes without notice.

2/15

All specifications are typical at 25 °C unless otherwise stated.

Fax: 86-571-86601139

ESM-320SxxxDx

Rev. A

Input Specifications

Parameter	Min.	Тур.	Max.	Notes	
Input AC Voltage	249 Vac	-	528 Vac		
Input DC Voltage	352 Vdc		500 Vdc		
Input Frequency	47 Hz	-	63 Hz		
Lookago Current	-	-	0.75 MIU	UL8750; 480Vac/60Hz	
Leakage Current	-	-	0.70 mA	IEC60598-1; 480Vac/60Hz,	
	-	-	1.38 A	Measured at 100% load and 277 Vac input.	
Input AC Current	-	- 0.81 A		Measured at 100% load and 480 Vac input.	
Inrush Current(I ² t)	-	-	1.409 A ² s	At 480Vac input, 25°C cold start, duration=4.56 ms, 10%lpk-10%lpk. See Inrush Current Waveform for the details.	
PF	0.9	-	-	At 277-480Vac, 50-60Hz, 60%-100% Load	
THD	-	-	20%	(192-320W)	

Output Specifications

Parameter	Min.	Тур.	Max.	Notes
Output Current Tolerance	-5%loset	-	5%loset	At 100% load condition
Output Current Setting(loset)	2			
Range				
ESM-320S105Dx	70 mA	-	1050 mA	
ESM-320S150Dx	105 mA	-	1500 mA	
ESM-320S250Dx	175 mA	-	2500 mA	
ESM-320S500Dx	285 mA	-	5000 mA	
ESM-320S760Dx	535 mA	_	7600 mA	
Output Current Setting Range				
with Constant Power				
ESM-320S105Dx	700 mA	-	1050 mA	
ESM-320S150Dx	1050 mA	-	1500 mA	
ESM-320S250Dx	1750 mA	-	2500 mA	
ESM-320S500Dx	2850 mA	-	5000 mA	
ESM-320S760Dx	5350 mA	-	7600 mA	
Total Output Current Ripple	_	5%lomax	10%Iomax	At 100% load condition. 20 MHz BW
(pk-pk)	-	5701011ax	TO /010111ax	
Output Current Ripple at < 200 Hz (pk-pk)	-	2%Iomax	-	At 100% load condition. Only this component of ripple is associated with visible flicker.
Startup Overshoot Current	-	-	10%lomax	At 100% load condition
No Load Output Voltage				
ESM-320S105Dx	-	-	500 V	
ESM-320S150Dx	-	-	340 V	2
ESM-320S250Dx	-	-	210 V	V
ESM-320S500Dx	-	-	120 V	
ESM-320S760Dx	-	-	70 V	
Line Regulation	-	-	±0.5%	Measured at 100% load
Load Regulation	-	-	±1.5%	

Specifications are subject to changes without notice.

3/15

All specifications are typical at 25°C unless otherwise stated.

Fax: 86-571-86601139 sales@inventronics-co.com

ESM-320SxxxDx

Rev. A

Output Specifications (Continued)

Parameter	Min.	Тур.	Max.	Notes
Turn-on Delay Time	-	-	0.5 s	Measured at 277-480Vac input, 60%-100%load
Temperature Coefficient of loset	-	0.03%/°C	-	Case temperature = 0°C~Tc max

General Specifications

	Min.	Тур.	Max.	Notes
Efficiency at 277 Vac input:				
ESM-320S105Dx				
lo= 700 mA	92.0%	94.0%	-	
lo=1050 mA	91.0%	93.0%	-	
ESM-320S150Dx	00.00/	94.0%		
lo=1050 mA lo=1500 mA	92.0% 92.0%	94.0% 94.0%	-	Measured at 100% load and steady-state
ESM-320S250Dx	92.0%	94.0%	-	temperature in 25°C ambient;
Lo=1750 mA	92.0%	94.0%		(Efficiency will be about 2.0% lower if
lo=1750 mA	91.0%	93.0%	-	measured immediately after startup.)
ESM-320S500Dx	91.070	95.078	-	measured immediately after startup.)
Io=2850 mA	91.5%	93.5%	_	
lo=5000 mA	90.0%	92.0%	_	
ESM-320S760Dx	00.070	02.070		
lo=5350 mA	90.5%	92.5%	-	
lo=7600 mA	90.0%	92.0%	_	
Efficiency at 400 Vac input: ESM-320S105Dx				
lo= 700 mA	93.0%	95.0%	-	
lo=1050 mA	92.0%	94.0%	-	
ESM-320S150Dx				
lo=1050 mA	92.5%	94.5%	-	
lo=1500 mA	92.5%	94.5%	-	Measured at 100% load and steady-state
ESM-320S250Dx		*		temperature in 25°C ambient;
lo=1750 mA	93.0%	95.0%	-	(Efficiency will be about 2.0% lower if
lo=2500 mA	92.0%	94.0%	-	measured immediately after startup.)
ESM-320S500Dx				
lo=2850 mA	92.5%	94.5%	-	
Io=5000 mA	90.5%	92.5%	-	
ESM-320S760Dx	04 50/			
lo=5350 mA	91.5%	93.5%	-	
lo=7600 mA Efficiency at 480 Vac input:	90.5%	92.5%	-	
ESM-320S105Dx	00.00/	05.00/		
lo= 700 mA	93.0%	95.0%	-	
lo=1050 mA	92.0%	94.0%	-	
ESM-320S150Dx lo=1050 mA	93.0%	95.0%		
lo=1050 mA lo=1500 mA	93.0% 92.5%	95.0% 94.5%	-	Measured at 100% load and steady-state
ESM-320S250Dx	92.070	54.070	-	temperature in 25°C ambient;
lo=1750 mA	93.0%	95.0%	_	(Efficiency will be about 2.0% lower if
lo=2500 mA	92.0%	94.0%	_	measured immediately after startup.)
ESM-320S500Dx	02.070	01.070		measured inimediately after startup.)
Io=2850 mA	92.5%	94.5%	_	
lo=5000 mA	90.5%	92.5%	_	
ESM-320S760Dx	00.070	0070		
Io=5350 mA	91.5%	93.5%	-	
lo=7600 mA	91.5%	93.5%	-	

Specifications are subject to changes without notice.

ESM-320SxxxDx

Rev. A

General Specifications (Continued)

Parameter	Min.	Тур.	Max.	Notes
MTBF	-	296,000 Hours	-	Measured at 480Vac input, 80%load and 25°C ambient temperature (MIL-HDBK-217F)
Lifetime	-	104,000 Hours	-	Measured at 480Vac input, 80%load and 70°C case temperature; See lifetime vs. Tc curve for the details
Operating Case Temperature for Safety Tc_s	-40°C	-	+90°C	
Operating Case Temperature for Warranty Tc_w	-40°C	-	+80°C	Case temperature for 5 years warranty Humidity: 10% RH to 95% RH;
Storage Temperature	-40°C	-	+85°C	Humidity: 5%RH to 95%RH;
Dimensions: Inches (L × W × H) Millimeters (L × W × H)	-	82 × 3.15 × 1.7 224 × 80 × 44.5		With mounting ear 9.57 × 3.15 × 1.75 243 × 80 × 44.5
Net Weight	-	1530 g	-	

Dimming Specifications

Parameter		Min.	Тур.	Max.	Notes
	Absolute Maximum Voltage on the Vdim (+) Pin		-	20 V	
Source Cu (+)Pin	Irrent on Vdim	200 µA	300 µA	450 µA	Vdim(+) = 0 V
Dimming Output	ESM-320S105Dx ESM-320S150Dx ESM-320S250Dx ESM-320S500Dx ESM-320S760Dx	10%loset		loset	$\begin{array}{l} 700 \text{ mA} \leqslant \text{loset} \leqslant 1050 \text{ mA} \\ 1050 \text{ mA} \leqslant \text{loset} \leqslant 1500 \text{ mA} \\ 1750 \text{ mA} \leqslant \text{loset} \leqslant 2500 \text{ mA} \\ 2850 \text{ mA} \leqslant \text{loset} \leqslant 5000 \text{ mA} \\ 5350 \text{ mA} \leqslant \text{loset} \leqslant 7600 \text{ mA} \end{array}$
Range	ESM-320S105Dx ESM-320S150Dx ESM-320S250Dx ESM-320S500Dx ESM-320S760Dx	70 mA 105 mA 175 mA 285 mA 535 mA	- /	loset	$\begin{array}{l} \text{70 mA} \leqslant \text{loset} < \text{700 mA} \\ \text{105 mA} \leqslant \text{loset} < \text{1050 mA} \\ \text{175 mA} \leqslant \text{loset} < \text{1750 mA} \\ \text{285 mA} \leqslant \text{loset} < \text{2850 mA} \\ \text{535 mA} \leqslant \text{loset} < \text{5350 mA} \end{array}$
	Recommended Dimming Range for 1-10V		-	9 V	Default 1-10V dimming mode with positive logic.
PWM_in F	PWM_in High Level		10 V	-	
PWM_in Low Level		-	0 V	-	
PWM_in Frequency Range		200 Hz	-	2 KHz	
PWM_in Duty Cycle		0%	-	100%	

ESM-320SxxxDx

Rev. A

Safety & EMC Compliance

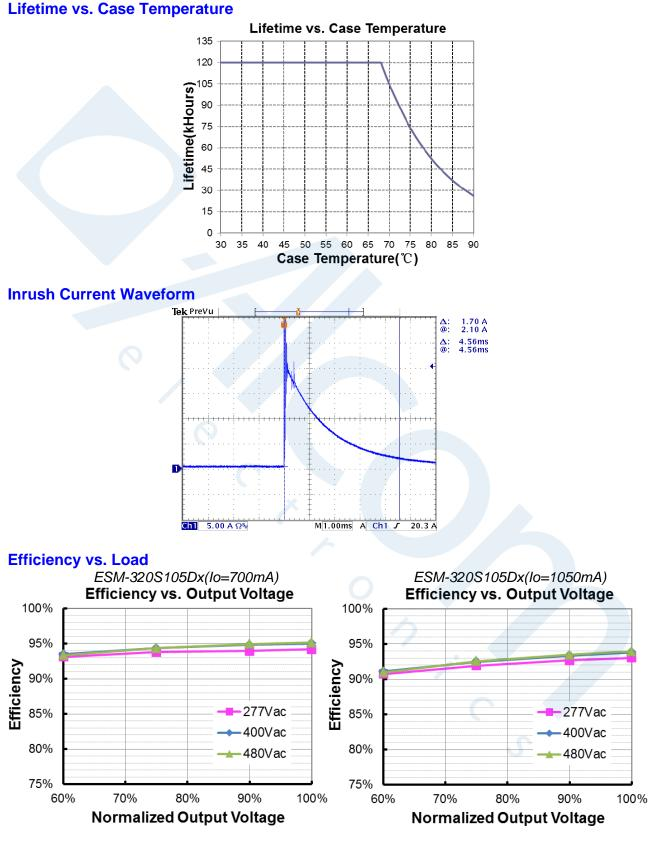
Safety Category	Standard					
UL/CUL	UL8750,CAN/CSA-C22.2 No. 250.13					
ENEC & CE	EN 61347-1, EN61347-2-13					
СВ	IEC 61347-1, IEC 61347-2-13					
EMI Standards	Notes					
EN 55015 ⁽¹⁾	Conducted emission Test & Radiated emission Test					
EN 61000-3-2	Harmonic current emissions					
EN 61000-3-3	Voltage fluctuations & flicker					
	ANSI C63.4 Class B					
FCC Part 15 ⁽¹⁾	This device complies with Part 15 of the FCC Rules. Operation is subject to the following two conditions: [1] this device may not cause harmful interference, and [2] this device must accept any interference received, including interference that may cause undesired operation.					
EMS Standards	Notes					
EN 61000-4-2	Electrostatic Discharge (ESD): 8 kV air discharge, 4 kV contact discharge					
EN 61000-4-3	Radio-Frequency Electromagnetic Field Susceptibility Test-RS					
EN 61000-4-4	Electrical Fast Transient / Burst-EFT					
EN 61000-4-5	Surge Immunity Test: AC Power Line: Differential Mode 6 kV, Common Mode 10 kV					
EN 61000-4-6	Conducted Radio Frequency Disturbances Test-CS					
EN 61000-4-8	Power Frequency Magnetic Field Test					
EN 61000-4-11	Voltage Dips					
EN 61547	Electromagnetic Immunity Requirements Applies To Lighting Equipment					

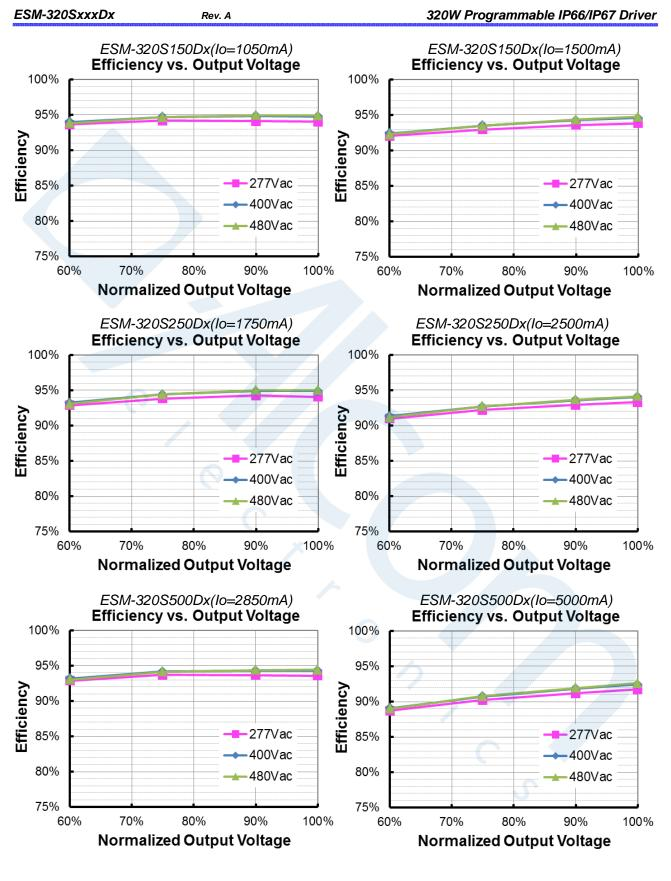
Note: (1) This LED driver meets the EMI specifications above, but EMI performance of a luminaire that contains it depends also on the other devices connected to the driver and on the fixture itself.

Rev. A

in salitan dina ketangka salitan dina ketangka salitan dina ketangka salitan

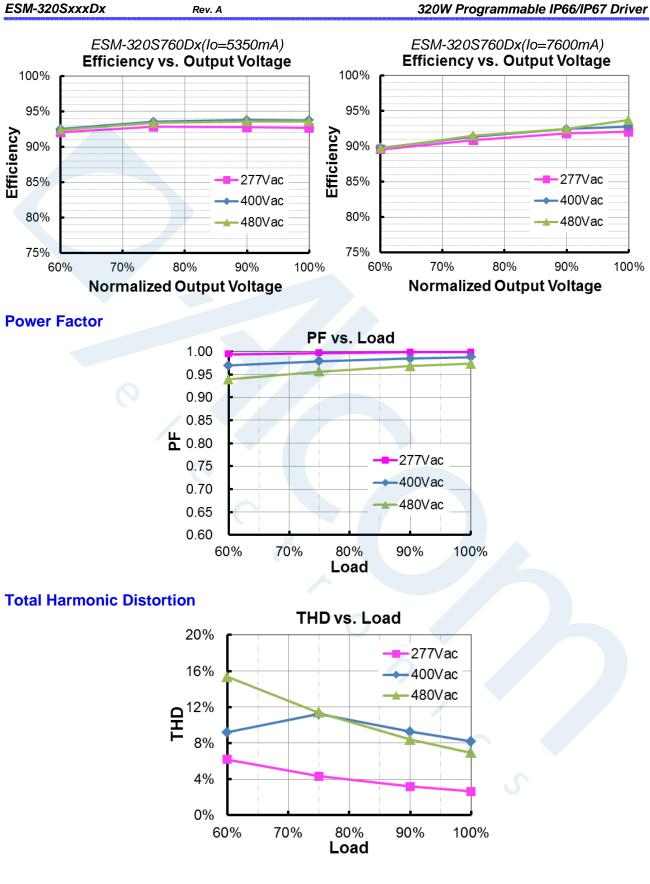
ESM-320SxxxDx





All specifications are typical at 25 °C unless otherwise stated.

Specifications are subject to changes without notice.



9/15

Rev. A

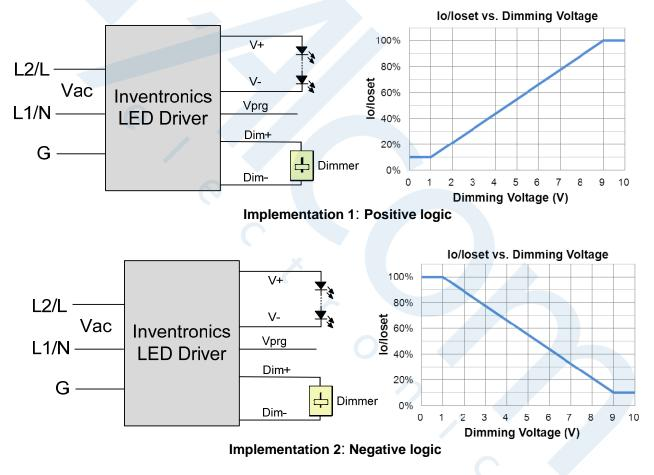
Protection Functions

Parameter	Notes
Over Voltage Protection	Limits output voltage at no load and in case the normal voltage limit fails.
Short Circuit Protection	Auto Recovery. No damage will occur when any output is short circuited. The output shall return to normal when the fault condition is removed.
Over Temperature Protection	Decreases output current, returning to normal after over temperature is removed.

Dimming

• 1-10V Dimming

The recommended implementation of the dimming control is provided below.



Notes:

- 1. Do NOT connect Dim- to the output V- or V+, otherwise the driver will not work properly.
- 2. The dimmer can also be replaced by an active 1-10V voltage source signal or passive components like zener.
- 3. When 1-10V negative logic dimming mode and Dim+ is open, the driver will output minimum current.

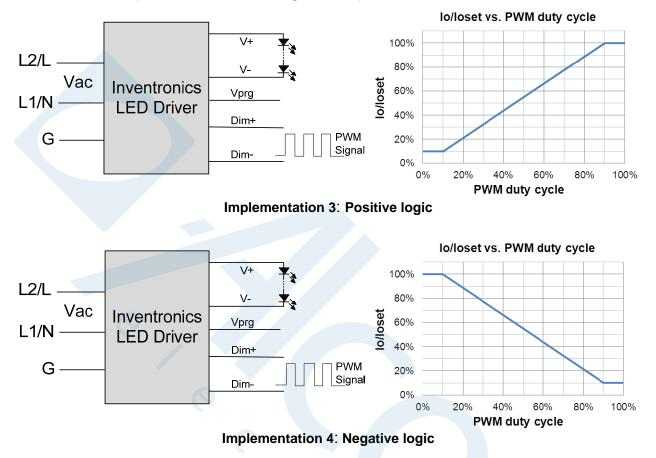
10/15

ESM-320SxxxDx

Rev. A

• 10V PWM Dimming

The recommended implementation of the dimming control is provided below.



Notes:

- 1. Do NOT connect Dim- to the output V- or V+, otherwise the driver will not work properly.
- 2. When PWM negative logic dimming mode and Dim+ is open, the driver will output minimum current.

• Time Dimming

Time dimming control includes 3 kinds of modes, they are Self Adapting-Midnight, Self Adapting-Percentage and Traditional Timer.

- Self Adapting-Midnight: Automatically adjusts the dimming curve based on the on-time of past two days (if difference <15 minutes), assuming that the center point of the dimming curve is midnight local time.
- Self Adapting-Percentage: Automatically adjusts the on-time of each step by a constant percentage = (actual on-time for the past 2 days if difference <15 min) / (programmed on-time from the dimming curve).
- Traditional Timer: Follows the programmed timing curve after power on with no changes.

• Output Lumen Compensation

Output Lumen Compensation (OLC) may be used to maintain constant light output over the life of the LEDs by driving them at a reduced current when new, then gradually increasing the drive current over time to counteract LED lumen degradation.

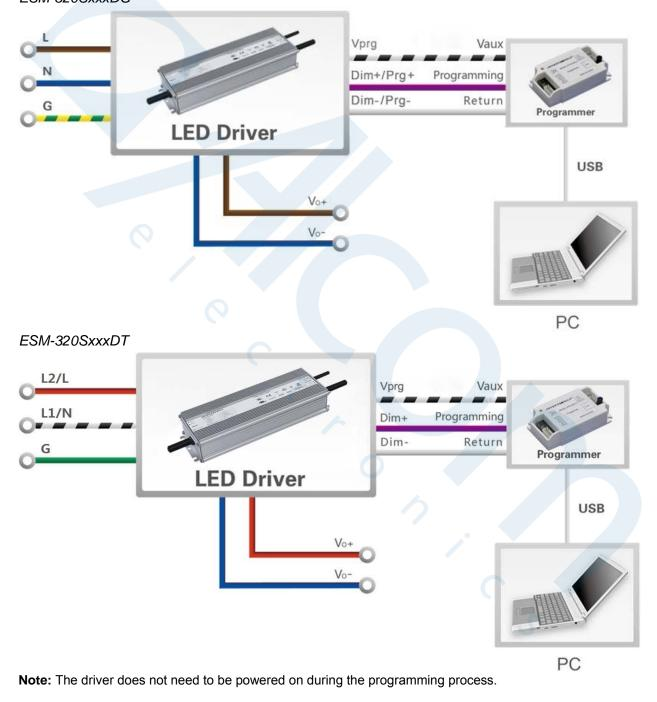
ESM-320SxxxDx

Rev. A

• End Of Life

End-of-Life (EOL) is providing a visual notification to a user that the LED module has reached the end of manufacturer-specified life and that the replacement is recommended. Once active, an indication is given at each power-up of the driver, which the driver indicates this through a lower light output during the first 1 minute before normal operation is continued.

Programming Connection Diagram ESM-320SxxxDG



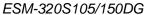
Please refer to <u>PRG-MUL2</u> (Programmer) datasheet for details.

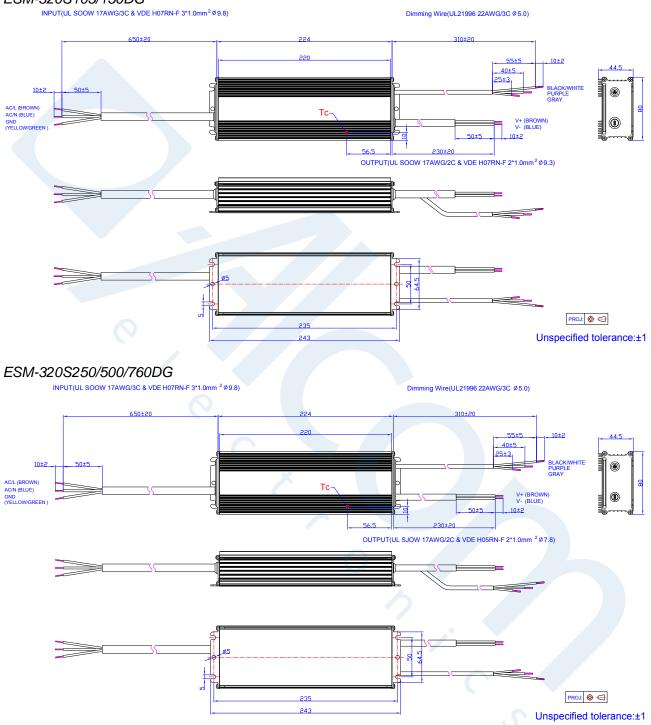
12 / 15

ESM-320SxxxDx

Rev. A

Mechanical Outline





Specifications are subject to changes without notice.

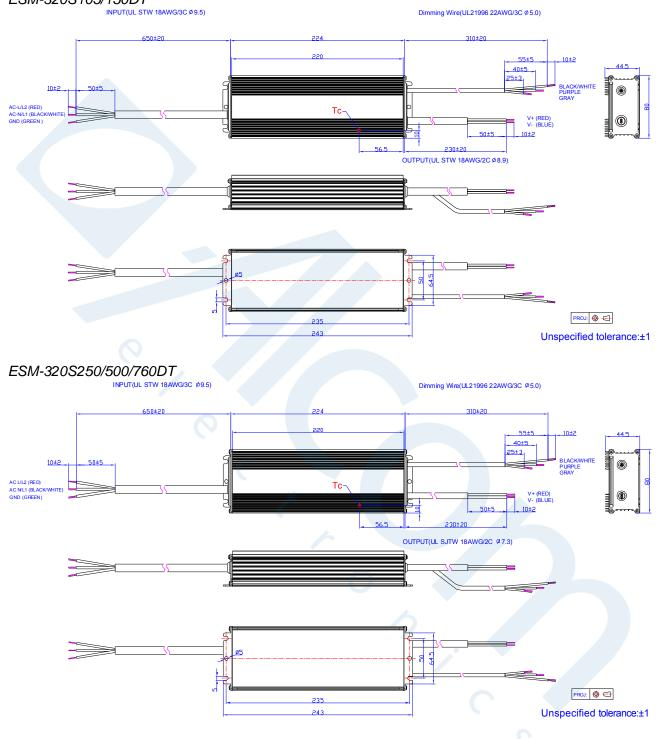
13/15

Rev. A

320W Programmable IP66/IP67 Driver

ESM-320S105/150DT

ESM-320SxxxDx



RoHS Compliance

Our products comply with reference to RoHS Directive (EU) 2015/863 amending 2011/65/EU, calling for the elimination of lead and other hazardous substances from electronic products.

Specifications are subject to changes without notice.

14/15

ESM-320SxxxDx

Rev. A

Revision History

Change Date	Rev.	Description of Change				
	Rev.	ltem	From	То		
2020-08-17	А	Datasheet Release	/	1		



Singel 3 | B-2550 Kontich | Belgium | Tel. +32 (0)3 458 30 33 info@alcom.be | www.alcom.be Rivium 1e straat 52 | 2909 LE Capelle aan den IJssel | The Netherlands Tel. +31 (0)10 288 25 00 | info@alcom.nl | www.alcom.nl