

TECHNICAL DATASHEET 330W Adapter **FSP330-AxAN3 Series**



FSP330-AxAN3 Series

FEATURES

- · Certified IEC 62368-1 & CB 60950-1
- Meet USA EISA 2007
- Meet Energy Efficiency DOE Level VI
- Meet Code of Conduct Version 5 Tier 2
- High Reliability
- · Low Profile
- **Over Current Protection**
- · Over Temperature Protection
- · Over Voltage Protection
- · With PFC Circuit

INPUT SPECIFICATIONS

SAFETY STANDARD APPROVAL



115Vac, 230Vac / full load ≥ 0.9

61000-3-2 must be present.

Power turn-on time At 100Vac / full load, output voltage shall remain regulation \leq 3Sec

remain regulation \geq 10ms

specification (adapter))

See rating chart

Provisions for adding harmonic reduction per EN

At 100Vac or 240Vac / full load, output voltage shall

DESCRIPTION

This product is a 330 watts AC to DC adapter intended for use in IPC systems, embedded systems, printers, monitors, Charging system and POS systems, that have a high wattage demands. This adapter operates at 90 to 264 VAC input voltage. The unit meets CISPR32 EN55032 CLASS B, EN55024 and FCC PART 15B Class B emission limits, and is designed for ITE application.

Power factor:

Hold-up time:

Efficiency:

INPUT SPECIFICATIONS

Input voltage: Input frequency: Input current: No load power consumption Touch current:

90-264 VAC 47-63 Hz 100Vac, 240Vac / full load \leq 4.2A 115Vac, 230Vac \leq 0.5W 264Vac / 50Hz \leq 0.25mA

OUTPUT SPECIFICATIONS

OUTPUT SPECIFICATIONS		Inrush current:	100Vac, 240Vac / full load , Shall be less than the rating
Output voltage/current: Total output power: Protection:	See rating chart 330W	Operating altitude:	of adapter critical component (including rectifiers, fuse surge and current limiting device) 5000 meters above sea level
Over voltage:	The adapter will enter into shut down that means no output while over voltage happened at output terminal that caused by internal fault, the output trip voltage shall not exceed 29/37* volts. That will	Withstand voltage: MTBF:	Between AC input and secondary applied DC 4242V,test time 1 minute, cut off current shall be less than 10mA 100Vac, 240Vac / full load, 300,000 hours at 25°C, standard SR332 Class B conducted, class B radiated
Short circuit & Over current:	be return to normal state by AC reset. When an internal fault occurs, or an external fault is applied to the power supply, such that an overload or short circuit is applied to the output, the power supply shall shut down and enter auto-recovery mode.	EN55032 FCC VCCI EN61000-3-2 EN61000-3-3 EN61000-4-2	Class B conducted, class B radiated Class B conducted, class B radiated Meet class D Meet regulation Air discharge: ±15 KV,contact discharge: ±8KV, meet criterion A
Over temperature:	The power supply will enter into shut down while the abnormal thermal rise occurs. That will be return to normal state by AC reset.	EN61000-4-3 EN61000-4-4 EN61000-4-5 EN61000-4-6	80 ~1000 MHz,3V/m,80% AM(1kHz), meet criterion A Impulse: ±1kV applied to L,N,meet criterion A ±1kV applied differential mode, ±2kV applied common mode,meet criterion A 0.15 ~ 80 MHz,3Vrms,80% AM(1kHz),meet criterion A
Brown-out Environment	Set at 60Vac~70Vac	EN61000-4-8 EN61000-4-11	50 Hz or 60Hz,1A/m,meet criterion A Voltage Dips :
Working TEMP. Storage TEMP. Working Humidity Storage Humidity	0~70°C (> 40°C de-rating) -20~+80°C 20~80% RH non-condensing 10~90% RH non-condensing	Power de-rating:	 >95% reduction for 0.5 period,meet criterion B 30% reduction for 25 period,meet criterion C Voltage Interruptions : >95% reduction for 250 period,meet criterion C 100Vac or 240Vac, 0°C to 40°C, 100% load, 50°C, 85% load, 60°C, 70% load, 70°C, 55% load (Shall be less than the rating of adapter critical component , follow FSP

Notes

*Volts express by order of FSP330-AJAN3/FSP330-AAAN3

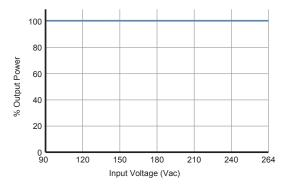
2018.12 spec Z Alcom

© 2018 FSP Group. All Rights Reserved. All trademarks are registered to their respective owners. Singel 3 | B-2550 Kontich | Belgium | Tel. +32 (0)3 458 30 33 | info@alcom.be | www.alcom.be Rivium 1e straat 52 | 2909 LE Capelle aan den Ijssel | The Netherlands | Tel. +31 (0)10 288 25 00 | info@alcom.nl | www.alcom.n

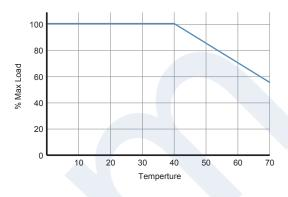


TECHNICAL DATASHEET **330W Adapter** FSP330-AxAN3 Series

INPUT VOLTAGE DERATING CURVE



OUTPUT POWER DERATING CURVE



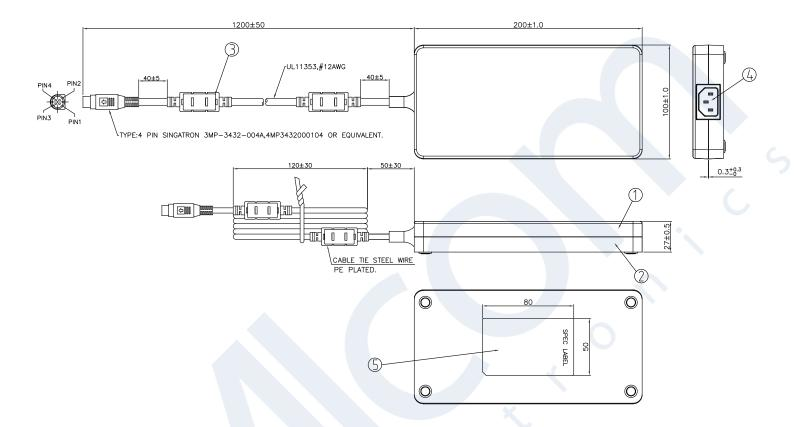
OUTPUT VOLTAGE/CURRENT RATING CHART

Model	Output Voltage	Output Current	AC Inlet	Efficiency		Over Voltage
				DOE(Level VI)	CoC V5 (Tier 2)	Protection
FSP330-AJAN3	19.5V	16.9A	C14	≧88%	≧89%	29 Volts
FSP330-AAAN3	24V	13.75A	C14	€00%		37 Volts



TECHNICAL DATASHEET **330W Adapter** FSP330-AxAN3 Series

MECHANICAL SPECIFICATIONS



CONNECTOR SPECIFICATIONS

