

TECHNICAL DATASHEET

120W Adapter

FSP120-ABBU3 & FSP135-AJBU3



FSP120-ABBU3 FSP135-AJBU3

FEATURES

- Certified IEC 62368-1 & CB 60950-1
- Meet USA EISA 2007
- Meet Energy Efficiency DOE Level VI
- Meet Code of Conduct Version 5 Tier 2
- High Reliability
- Low Profile
- Over Current Protection
- Over Temperature Protection
- Over Voltage Protection
- With PFC Circuit

SAFETY STANDARD APPROVAL











DESCRIPTION

This product is an 120 watts AC to DC adapter intended for use in IPC systems, embedded systems, printers, monitors, POS systems and PoE application, that have a high wattage demands. This adapter operates at 90 to 264 VAC input voltage. The unit meets CISPR32 EN55032 CLASS B, EN55024 and FCC PART 15B Class B emission limits, and is designed for ITE application.

INPUT SPECIFICATIONS

Input voltage: 90-264 VAC Input frequency: 47-63 Hz

Input current: 100Vac, 240Vac / full load \leq 1.2A No load power consumption: 115 Vac, $230 \text{Vac} \le 0.5 \text{W}$ Touch current: $264 Vac \, / \, 50 Hz \, \leqq 0.25 mA$

OUTPUT SPECIFICATIONS

Output voltage/current: See rating chart. Total output power: 120W & 135W

Protection:

Over voltage: The adapter will enter into shut down that

means no output while over voltage happened at output terminal that caused by internal fault, the output trip voltage shall not exceed 29 volts. That will be return to normal state by AC reset.

Short circuit & Over current: When an internal fault occurs, or an

external fault is applied to the power supply, such that an overload or short circuit is applied to the output, the power supply shall shut down and enter auto-

recovery mode.

Over temperature: The power supply will enter into shut

down while the abnormal thermal rise occurs. That will be return to normal

state by AC reset.

Brown-out: Set at 60Vac~70Vac.

Environment:

Working TEMP.: 0~70°C (> 40°C de-rating).

Storage TEMP.: -20~+80°C

Working Humidity: 20~80% RH non-condensing. Storage Humidity: 10~90% RH non-condensing.

IUTPUT SPECIFICATIONS

115Vac, 230Vac / full load ≥ 0.9 Power factor:

Provisions for adding harmonic reduction per EN 61000-3-2

must be present.

Efficiency: See rating chart.

Power turn-on time: At 100Vac / full load, output voltage shall remain regulation ≤ 3

Sec

At 100Vac or 240Vac / full load, output voltage shall remain Hold-up time:

Inrush current: 100Vac, $2\overline{4}0Vac$ / full load , Shall be less than the rating of

adapter critical component (including rectifiers, fuse surge and

current limiting device). 5000 meters above sea level.

Withstand voltage: Between AC input and secondary applied DC 4242V, test time

1 minute, cut off current shall be less than 10mA.

100Vac, 240Vac / full load, 300,000 hours at 25°C, standard

SR332.

EMC Performance:

Operating altitude:

MTBF:

EN55032 Class B conducted, class B radiated. FCC VCCI Class B conducted, class B radiated. VCCI Class B conducted, class B radiated. EN61000-3-2 Meet class D.

EN61000-3-3 Meet regulation.

EN61000-4-2 Air discharge: ±15KV,contact discharge: ±8KV, meet

criterion A.

EN61000-4-3 80~1000MHz, 3V/m, 80% AM(1kHz), meet criterion A. Impulse: ±1kV applied to L,N,meet criterion A. FN61000-4-4 EN61000-4-5 ±1kV applied differential mode, ±2kV applied common

mode meet criterion A.

EN61000-4-6 0.15~80 MHz, 3Vrms, 80% AM(1kHz), meet criterion A.

EN61000-4-8 50 Hz or 60Hz,1A/m, meet criterion A.

FN61000-4-11 Voltage Dips:

>95% reduction for 0.5 period, meet criterion B 30%

reduction for 25 period, meet criterion C.

Voltage Interruptions

>95% reduction for 250 period, meet criterion C

100Vac or 240Vac, 0°C to 40°C, 100% load, 50°C, 85% load, Power de-rating: 60°C, 70% load, 70°C, 55% load (Shall be less than the rating

of adapter critical component, follow FSP specification

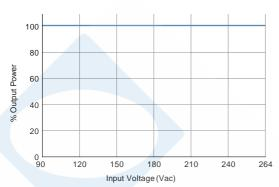
(adapter))



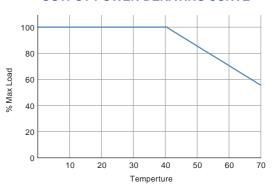
Singel 3 | B-2550 Kontich | Belgium | Tel. +32 (0)3 458 30 33

120W Adapter FSP120-ABBU3 & FSP135-AJBU3

INPUT VOLTAGE DERATING CURVE



OUTPUT POWER DERATING CURVE



OUTPUT VOLTAGE/CURRENT RATING CHART

Model	Output Voltage	Output Current	AC Inlet	Efficiency		Over Voltage
				DOE(Level VI)	CoC V5 (Tier 2)	Protection
FSP120-ABBU3	19V	6.32A	C6	≥88%	≥89%	29 Volts
FSP135-AJBU3	19.5V	6.93A	C6			



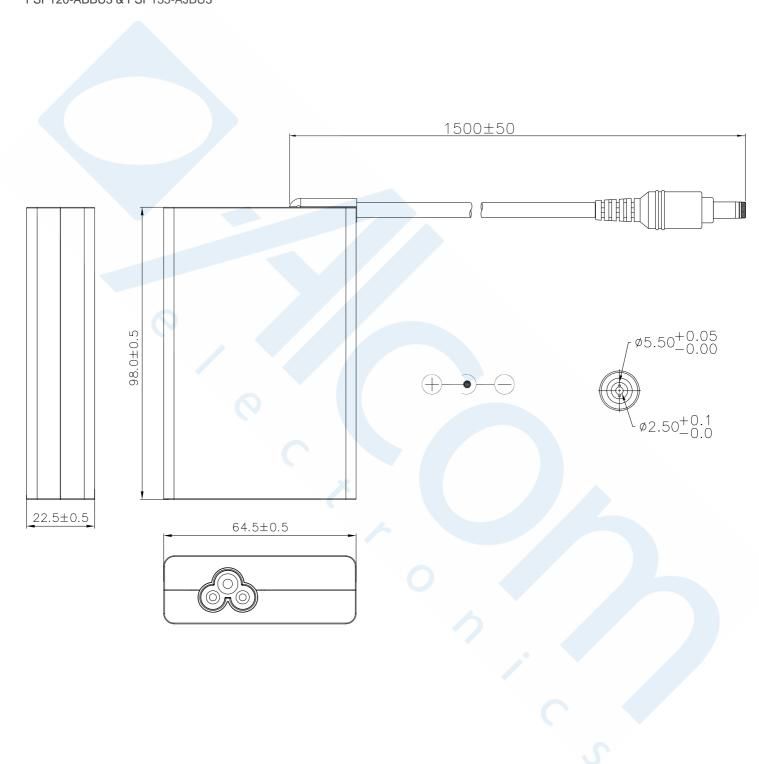
TECHNICAL DATASHEET

120W Adapter

FSP120-ABBU3 & FSP135-AJBU3

MECHANICAL & AC CONNECTOR SPECIFICATIONS

FSP120-ABBU3 & FSP135-AJBU3





Singel 3 | B-2550 Kontich | Belgium | Tel. +32 (0)3 458 30 33 info@alcom.be | www.alcom.be Rivium 1e straat 52 | 2909 LE Capelle aan den IJssel | The Netherlands Tel. +31 (0)10 288 25 00 | info@alcom.nl | www.alcom.nl